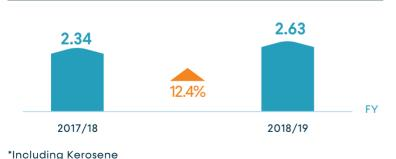


Delving Into Egypt's Jet Fuel

MARKET PERFORMANCE

JET FUEL PRODUCTION

JET FUEL ANNUAL PRODUCTION (MMT)*



JET FUEL SHARE IN TOTAL PETROLEUM PRODUCTS **PRODUCTION (%)**



REFINERIES PRODUCING JET FUEL

REFINERIES PRODUCING JET FUEL



*Units that refine crude oil to high quality products

MIDOR JET FUEL PRODUCTION (MMT)



Total 1.723

JET FUEL DOMESTIC CONSUMPTION

JET FUEL CONSUMPTION (MMT)

FY 2017/18




FY 2018/19 0.55

JET FUEL SHARE IN TOTAL PETROLEUM PRODUCTS **CONSUMPTION (%)**



JET FUEL SHARE IN TOTAL PETROLEUM PRODUCTS **EXPORTS** (%)

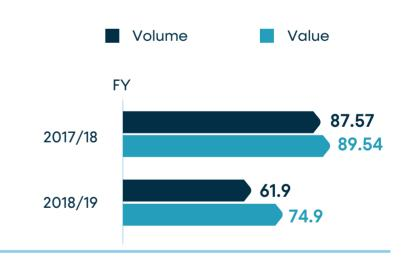


JET FUEL DOMESTIC SALES

JET FUEL DOMESTIC SALES

FY	Volume (mmt)	Value (\$ million)
2017/18	0.624	465
2018/19	0.718	585
Rate of Change (%)	15.06	25.81

JET FUEL SHARE IN TOTAL PETROLEUM PRODUCTS SALES (%)



JET FUEL EXPORTS

JET FUEL EXPORTS VOLUME & VALUE

FY	Volume (mmt)	Value (\$ million)
2017/18	0.164	108
2018/19	1.229	792

THE MAIN DISTRIBUTORS/SUPPLIERS

COMPANIES MANAGING FUEL & SERVICE STATIONS PROVIDING JET FUEL

> **National Companies International Companies ExxonMobil** Misr Petroleum Company **Total**


A. MISR PETROLEUM COMPANY (MPC)

MPC IN AVIATION & JET FUEL




B.TOTAL

TOTAL AVIATION BACKGROUND



TOTAL AVIATION BACKGROUND IN EGYPT

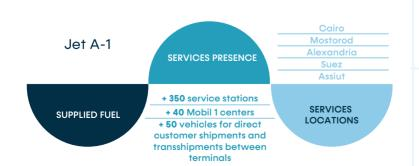


C. EXXONMOBIL

EXXONMOBIL AVIATION BACKGROUND



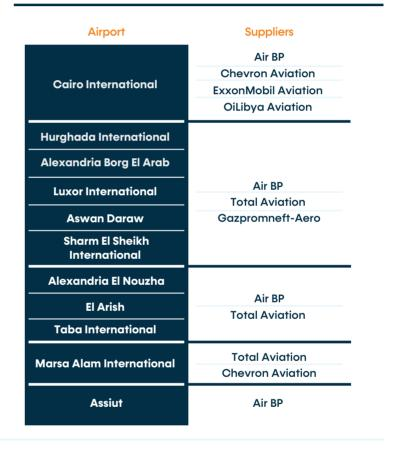
EXXONMOBIL AVIATION BACKGROUND IN EGYPT



OTHER COMPANIES SUPPLYING FUEL TO AIRPORTS (WORLDWIDE & IN EGYPT)



JET FUEL SUPPLIERS FOR IMPORTANT EGYPTIAN **AIRPORTS**



JET FUEL TRANSPORTATION

JET FUEL TRANSPORTED BY RAILWAYS TANKS (T)



JET FUEL RAILWAYS TANKS

Number of Tanks	Average Load per Tank	Net Load per One Time
83	37.5 †	3,113 †